

- COTTON
- COCUDAKL
- KAPAS
- COTWASOIL

Kedia Stock & Commodities Research Pvt. Ltd.





#### **Cotton Complex**


Commodity	Expiry	Open	High	Low	Close	% Change
COTTONCANDY	30-May-25	53850.00	53850.00	53700.00	53730.00	-0.63
COCUDAKL	20-Jun-25	3,018.00	3,034.00	2,996.00	3,011.00	-0.03
COCUDAKL	18-Jul-25	3,068.00	3,080.00	3,050.00	3,062.00	0.00
KAPAS	30-Apr-26	0.00	0.00	0.00	1,569.50	-0.51
LOSA MATOO	00 1 05	0.00	0.00	0.00	1.041.70	0.50
COTWASOIL	20-Jun-25	0.00	0.00	0.00	1,241.60	0.52

#### **International Rates**

Commodity	Price	Open	High	Low	% Chg
US COTTON	66.11	65.74	66.53	65.31	0.73
ZCE COTTON	13400.00	13385.00	13435.00	13355.00	-0.19
ZCE COTTON YARN	19630.00	19600.00	19640.00	19570.00	-0.30

Cottoncandy futures declined by 0.63% to settle at 53,730 amid profit booking, following prior gains driven by shrinking domestic crop estimates. The Cotton Association of India (CAI) has revised its 2024-25 production forecast downward by 4 lakh bales to 291.30 lakh bales (170 kg each), primarily due to lower output in Maharashtra. Total cotton supply till the end of March is estimated at 306.83 lakh bales, including 25 lakh bales of imports and opening stocks of 30.19 lakh bales. However, stocks at the end of March were pegged at 127.83 lakh bales, of which 100.83 lakh bales are held by trade and government agencies. Notably, exports are expected to decline sharply to 16 lakh bales from 28.36 lakh bales last year, while imports are projected to more than double to 33 lakh bales due to tighter domestic supplies. Globally, the U.S. cotton balance sheet for 2024-25 showed a minor shift, with exports reduced by 100,000 bales and ending stocks increased accordingly. Meanwhile, global production is slightly lower, and textile mill use is down by 520,000 bales due to reduced demand from China and Indonesia. Technically, Cottoncandy is under long liquidation as open interest dropped by 12.84% to 129 contracts. Support lies at 53,670, with further downside potential to 53,610. Resistance is seen at 53,820, and a breakout above could push prices toward 53,910.









#### **Spot Rates**

Commodity	Location	Price	% Chg
29 mm Cotton	राजकोट	25,995.00	0.09
29 mm Cotton	कादी	25,827.45	0.98

### **Open Interest Snapshot**

Commodity	Expiry	% Change	% Oi Change	Oi Status
COTTONCANDY	30-May-25	-0.63	-12.84	Long Liquidation

#### **Technical Chart**





## SELL COTTONCANDY MAY @ 53900 SL 54200 TGT 53600-53400. MCX

## **Trading Levels**

Commodity	Expiry	Close	R2	R1	PP	\$1	\$2
COTTONCANDY	30-May-25	53730.00	53910.00	53820.00	53760.00	53670.00	53610.00









26 May 2025



#### **Spot Rates**

Commodity	Location	Price	% Chg
Cotton Seed Oilcake	आकोला	3,111.90	0.02
Cotton Seed Oilcake	कादी	3,123.35	-0.81

# **Open Interest Snapshot**

Commodity	Expiry	% Change	% Oi Change	Oi Status
COCUDAKL	20-Jun-25	-0.03	-1.54	Long Liquidation
COCUDAKL	18-Jul-25	0.00	13.30	Fresh Selling

#### **Technical Chart**




# SELL COCUDAKL JUN @ 3030 SL 3060 TGT 3000-2980. NCDEX


# **Trading Levels**

Commodity	Expiry	Close	R2	R1	PP	\$1	\$2
COCUDAKL	20-Jun-25	3,011.00	3052.00	3014.00	3014.00	2994.00	2976.00
COCUDAKL	18-Jul-25	3,062.00	3094.00	3064.00	3064.00	3048.00	3034.00











### **Spot Rates**

Commodity	Location	Price	% Chg
Kapas	राजकोट	1,484.40	0.09
Kapas	कादी	1,462.60	0.1

#### **Open Interest Snapshot**

Commodity	Expiry	% Change	% Oi Change	Oi Status
KAPAS	30-Apr-26	-0.51	0.00	Long Liquidation

#### **Technical Chart**




## SELL KAPAS APR @ 1575 SL 1585 TGT 1565-1555. NCDEX

#### **Trading Levels**

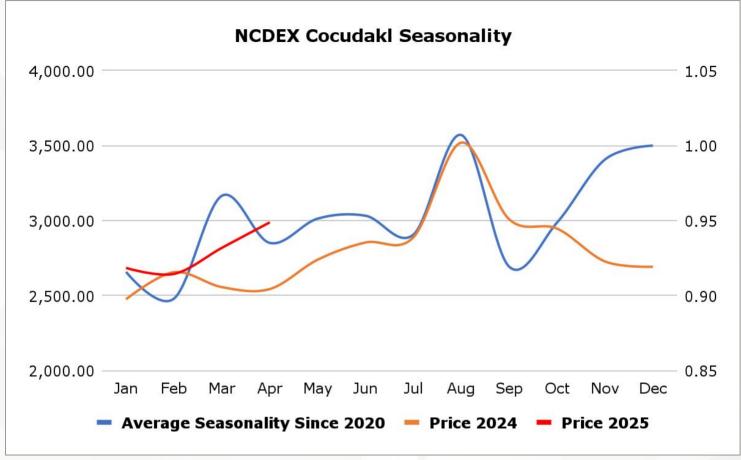
Commodity	Expiry	Close	R2	R1	PP	\$1	S2
KAPAS	30-Apr-26	1,569.50	523.00	1046.00	523.00	1046.00	523.00

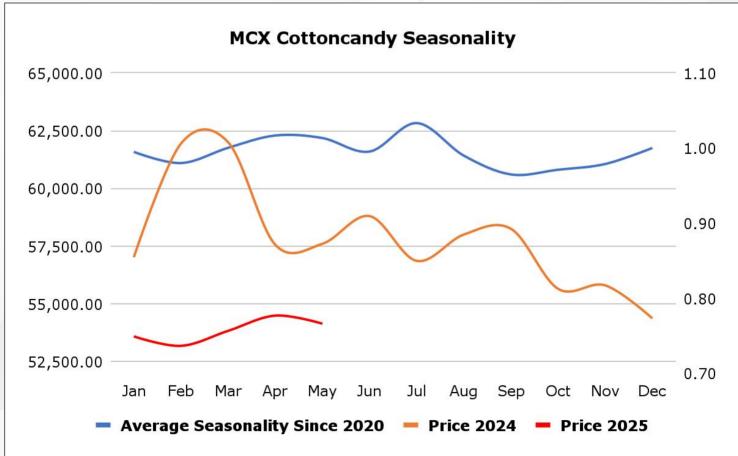














Disclaimer: https://tinyurl.com/KediaDisclaimer

Page No. 6











This Report is prepared and distributed by Kedia Stocks & Commodities Research Pvt Ltd. Our SEBI REGISTRATION NUMBER - INH000006156. for information purposes only. The recommendations, if any, made herein are expressions of views and/or opinions and should not be deemed or construed to be neither advice for the purpose of purchase or sale through KSCRPL nor any solicitation or offering of any investment /trading opportunity. These information/opinions/ views are not meant to serve as a professional investment guide for the readers. No action is solicited based upon the information provided herein. Recipients of this Report should rely on information/data arising out of their own investigations. Readers are advised to seek independent professional advice and arrive at an informed trading/investment decision before executing any trades or making any investments. This Report has been prepared on the basis of publicly available information, internally developed data and other sources believed by KSCRPL to be reliable. KSCRPL or its directors, employees, affiliates or representatives do not assume any responsibility for or warrant the accuracy, completeness, adequacy and reliability of such information/opinions/ views. While due care has been taken to ensure that the disclosures and opinions given are fair and reasonable, none of the directors, employees, affiliates or representatives of KSCRPL shall be liable for any direct, indirect, special, incidental, consequential, punitive or exemplary damages, including lost profits arising in any way whatsoever from the information/opinions/views contained in this Report. The possession, circulation and/or distribution of this Report may be restricted or regulated in certain jurisdictions by appropriate laws. No action has been or will be taken by KSCRPL in any jurisdiction (other than India), where any action for such purpose (s) is required. Accordingly, this Report shall not be possessed, circulated and/ or distributed in any such country or jurisdiction unless such action is in compliance with all applicable laws and regulations of such country or jurisdiction. KSCRPL requires such a recipient to inform himself about and to observe any restrictions at his own expense, without any liability to KSCRPL. Any dispute arising out of this Report shall be subject to the exclusive jurisdiction of the Courts in India.



# **KEDIA STOCKS & COMMODITIES RESEARCH PVT LTD**

Mumbai, India

SEBI REGISTRATION NUMBER - INHO00006156

For more details, please contact: +91 93234 06035 / 96195 51022

Email: info@kediaadvisory.com

Regd.Off.: 1, 2, 3 & 4, 1st Floor, Tulip Bldg, Flower Valley Complex, Khadakpada Circle, Kalyan-(W), Mumbai-421301